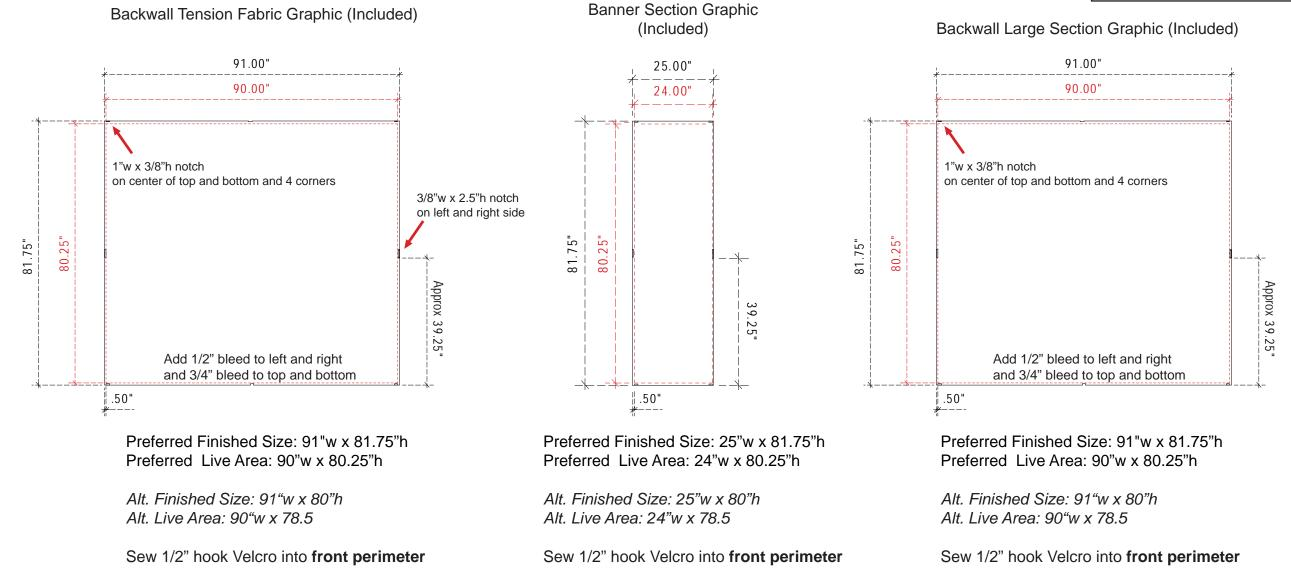


Sacagawea Backwall Graphic Dims - 20ft Version

Product Name: Sacagawea Process: Colossus 8-Color Material: Poly Knit 9 Effective Date: 4/1/2010



NOTE: Graphic files must be @ 150 dpi Finished Size. DO NOT send Flattened Files. Production can not manipulate

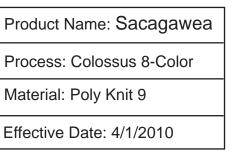
the content, proportion or color of these files.

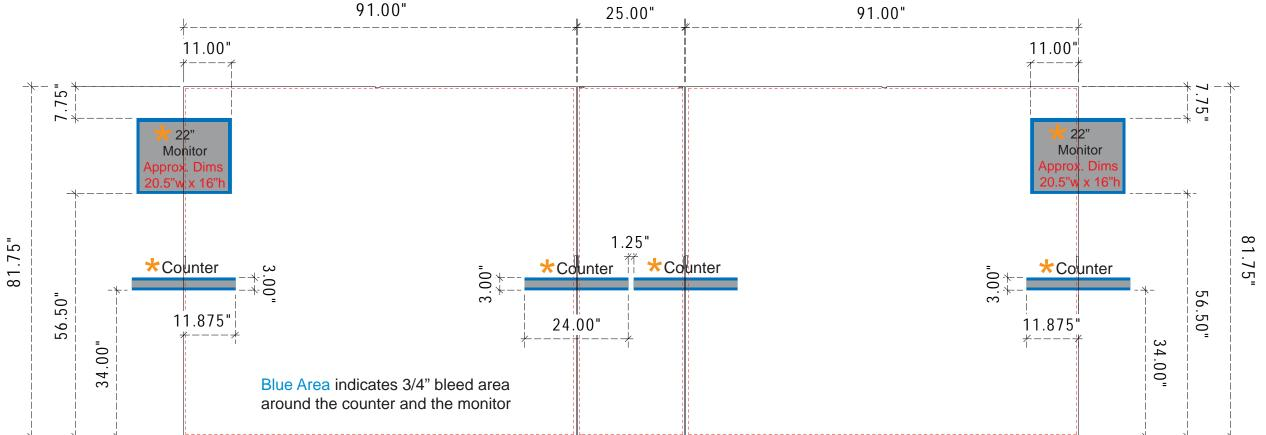
NOTE: These dimensions are for graphic layout purposes. Graphic needs to be cut and test fitted to Sacagawea frame.

page 1 of 6



Sacagawea Backwall Graphic Dims with Accessories - 20ft Version





Note: When adding Monitors and Counters to the Sacagawea unit, portions of the graphic will be covered. Please design graphic layout according to suggested locations.

See Header Graphic Dims for header locations.

NOTE: Graphic files must be @ 150 dpi Finished Size. *DO NOT* send Flattened Files. Production can not manipulate the content, proportion or color of these files.

NOTE: These dimensions are for graphic layout purposes. Graphic needs to be cut and test fitted to Sacagawea frame.

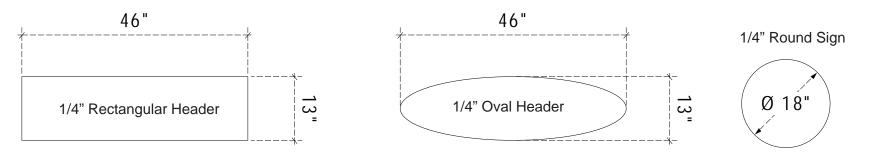
page 2 of 6



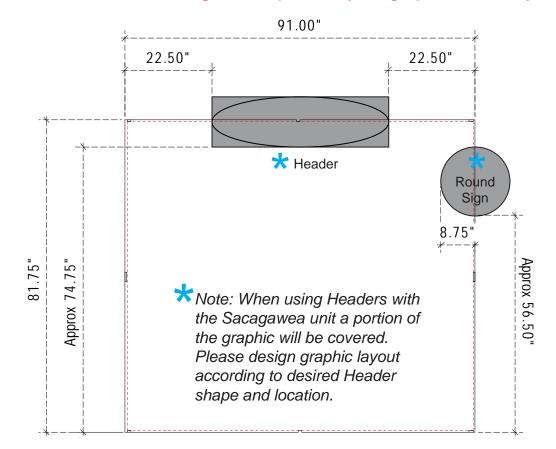
NOTE: Graphic files must be @ 150 dpi Finished Size.

Product Name: Sacagawea Process: Direct Print Material: 1/4" Sintra Effective Date: 4/1/2010

Sacagawea Backwall Header Graphic Dims



A small portion of your graphic(s) may be hidden by Sacagawea accessories, such as Headers. Please use these diagrams to position your graphics correctly.





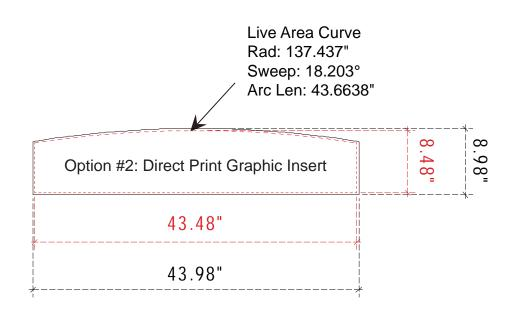
Sacagawea Backwall Header Graphic Dims

Header Fabric Graphic Live Area Curve Rad: 137.437" Sweep: 18.203° Arc Len: 43.6638" Option #1: Fabric Graphic (Included)

> Finished Size: 44.98"w x 9.98"h Live Area: 43.48"w x 8.48"h

Add 3/4" bleed around perimeter Sew 1/2" Velcro into front perimeter Product Name: Sacagawea Process: Colossus 8-Color/ Direct Print Material: Poly Knit 9/ 1/4" Sintra Effective Date: 3/19/2010

1/4" Direct Print Header Graphic



Finished Size: 43.98"w x 8.98"h Live Area: 43.48"w x 8.48"h

Add 1/4" bleed around perimeter

NOTE: Graphic files must be @ 150 dpi Finished Size. *DO NOT* send Flattened Files. Production can not manipulate the content, proportion or color of these files. NOTE: These dimensions are for graphic layout purposes. Graphic needs to be cut and test fitted to Sacagawea header frame.



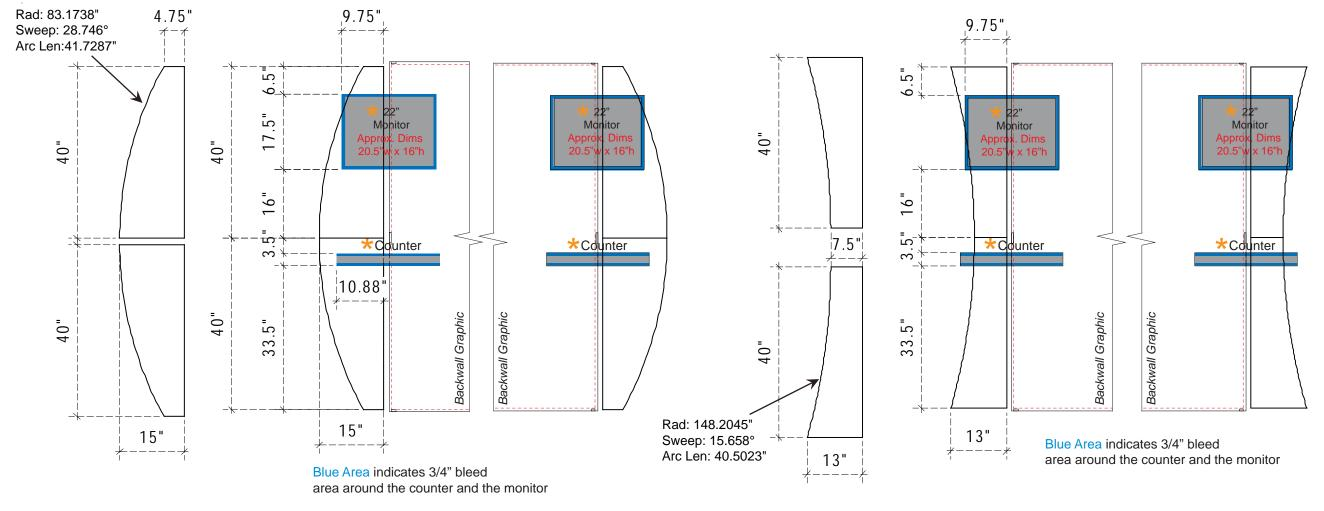
Sacagawea Wing Dims - 20ft Version

A small portion of your graphic(s) may be hidden by monitor and counter. Please use these diagrams to position your graphics correctly. Product Name: Sacagawea Process: Direct Print Material: 1/8" Sintra

Effective Date: 13/19/2010



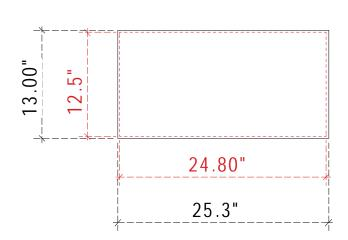
Concave Wing for P-Series 20' Unit includes (2) Bottom Panels and (2) Upper Panels



NOTE: Graphic files must be @ 150 dpi Finished Size. *DO NOT* send Flattened Files. Production can not manipulate the content, proportion or color of these files.



Sacagawea Pedestal Insert Dims MOD-1243

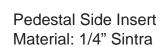


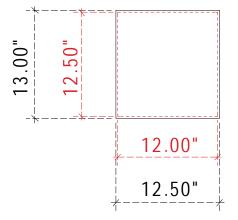
Finished Size: 25.3"w x 13"h Graphic live area: 24.8"w x 12.5"h

Pedestal Front Insert

Material: 1/8" Sintra

Add 1/4" bleed around perimeter





Finished Size: 12.5"w x 13"h Graphic live area: 12"w x 12.5"h

Add 1/4" bleed around perimeter

NOTE: Graphic files must be @ 150 dpi Finished Size. *DO NOT* send Flattened Files. Production can not manipulate the content, proportion or color of these files. Product Name: Sacagawea Process: Direct Print Material: See Below Effective Date: 3/19/2010